

LED21 series

- Mid-IR LED Series
- 2.10 2.19 μm
- Typ. 1.2 mW QCW



Description

LED21 series contain one LED chip die with a typical peak wavelength of **2.15 µm**, an optical power of typ. **1.2 mW QCW**. There are different options of packaging available, as you can choose between TO-can, with parabolic reflector (R), window (W), and containing thermoelectric cooler and thermoresistor (T).

Maximum Ratings

Parameter	Symbol	Values		Unit	
Parameter	Symbol	Min.	Max.	Onit	
Operating Current, QCW mode	IQCW max		250	mA	
Operating Current, pulsed mode	I PULSE max		2	А	
Storage Temperature *	ISTR	-60	+90	°C	
Operating Temperature *	TCASE	-60	+90	°C	
Lead Solder Temperature *2	T _{SLD}		+180	°C	

* Temperature range may vary for different packaging types

*2 must be completed within 5 seconds

LED Characteristics

$(T_{CASE}=25^{\circ}C)$

Parameter	Symbol	Conditions	Values			Unit
			Min.	Тур.	Max.	
Peak Wavelength	λ_P	I _F =150mA QCW	2.10		2.19	μm
Half Width (FWHM)	$\Delta \lambda$	I _F =150mA QCW	150		250	nm
Optical Output Power, QCW *	Po	QCW mode *	0.8	1.2		mW
Optical Output Power, pulsed *2	Po	Pulse mode *2	7.5	12		mW
Operating Voltage	V _{OP}	IF=200mA QCW	0.5		2.5	V
Switching Time	ts					ns

* Repetition rate: 0.5 kHz, pulse duration: 1 ms, duty cycle: 50%, current: 200 mA

*2 Repetition rate: 0.5 kHz, pulse duration: 20 μs, duty cycle: 1%, current: 1 A

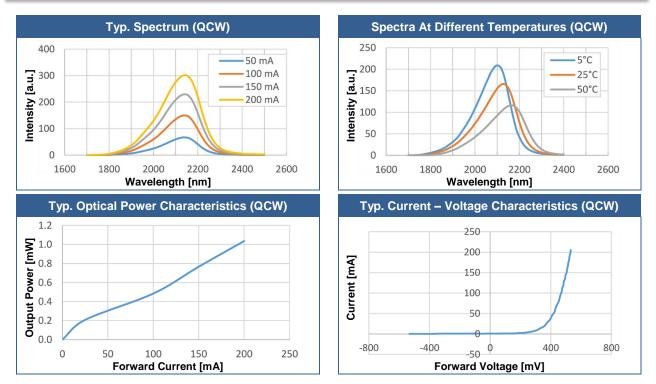
Packages

Part Number	Package		
LED21	TO-18 with cap with glass window		
LED21-R	TO-18 with parabolic reflector without glass window		
LED21-RW	TO-18 with parabolic reflector with glass window		
LED21-TW	TO-5 with built-in thermocooler and thermoresistor, covered by cap with glass window		
LED21-TRW	TO-5 with built-in thermocooler and thermoresistor, covered by parabolic reflector with glass window		

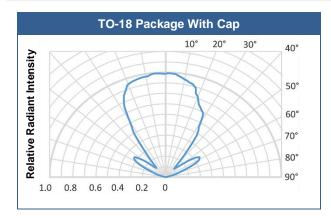
All parameters refer to LEDs in TO18 package with a cavity and operation at ambient temperature 25°C unless otherwise stated.

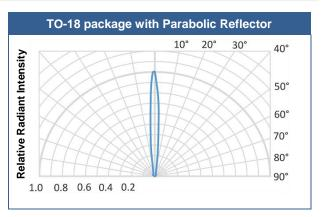


Performance Characteristics



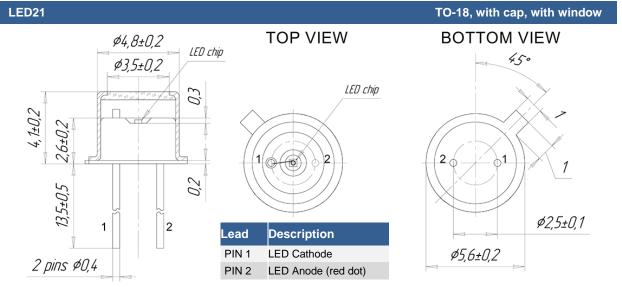
Radiant Characteristics (Far-Field Pattern)



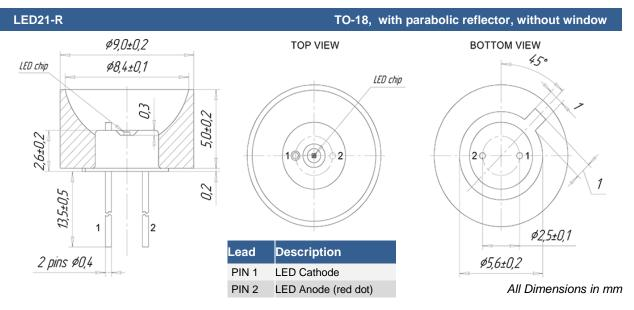




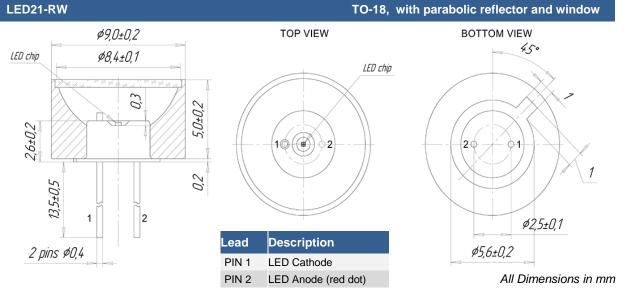
Outline Dimensions



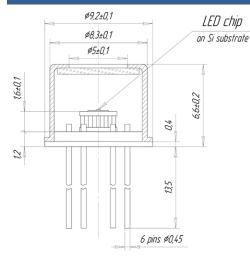
All Dimensions in mm

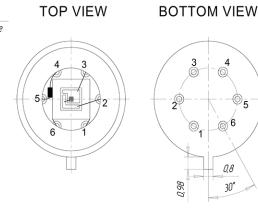






LED21-TW





TO-5, thermocooler and thermoresistor, cap and window

4

<u></u>6

0,8

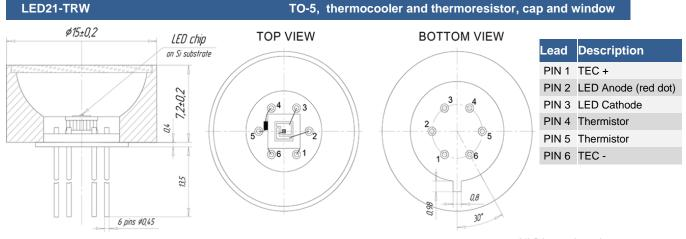
30°

©5

 \odot

Lead	Description
PIN 1	TEC +
PIN 2	LED Anode (red dot)
PIN 3	LED Cathode
PIN 4	Thermistor
PIN 5	Thermistor
PIN 6	TEC -

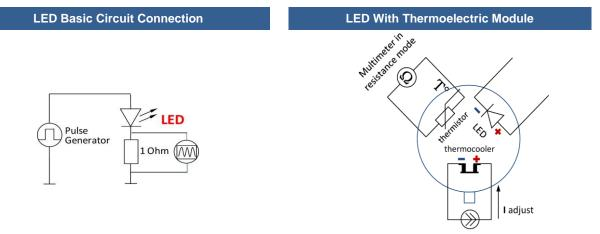
All Dimensions in mm



All Dimensions in mm

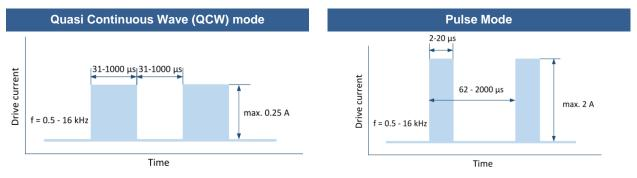


Operating Regime



Constant current source

We recommend to use **Quasi Continuous Wave (QCW) mode** with duty cycle 50% or 25% to obtain maximum average optical power and **Pulse mode** to obtain maximum peak power. Hard CW (continuous wave) mode is **NOT** recommended.





Precautions

Cautions:

- Check your connection circuits before turning on the LED.
- Mind the LED polarity: LED anode is marked with a RED dot. Reverse voltage applying is FORBIDDEN!
- DO NOT connect the LED to the multimeter.
- Control the current applied to the LED in order not to exceed the maximum allowable values.

Soldering:

- Do avoid overheating of the LED
- Do avoid electrostatic discharge (ESD)
- · Do avoid mechanical stress, shock, and vibration
- Do only use non-corrosive flux
- · Do not apply current to the LED until it has cooled down to room temperature after soldering

Static Electricity:

LEDs are **sensitive to electrostatic discharge (ESD)**. Precautions against ESD must be taken when handling or operating these LEDs. Surge voltage or electrostatic discharge can result in complete failure of the device.



Operation:

Do only operate LEDs with a current source.

Running these LEDs from a voltage source will result in complete failure of the device.

Current of a LED is an exponential function of the voltage across it. Usage of current regulated drive circuits is mandatory.



Revisions History

Rev.	Rel. Date	Chapter	Modification	Page
A1	2016-11-30	-	Initial release	-

© All Rights Reserved

The above specifications are for reference purpose only and subjected to change without prior notice