Rev. A1

SMB1N-BB450-02

- Broad Band High Power LED
- 300 mW @ 400-1000 nm
- InGaN chip, 1000 x 1000 μm
- PA9T SMD package (5.0x5.2x5.5 mm)
- Viewing Angle: 20°





Description

SMB1N-BB450-02 is a surface mount InGaN based high power broad band LED, with a typical peak wavelength of 450 nm and broad band emission from **400 nm to 1000 nm**. It comes in SMD package (PA9T) with silver plated soldering pads (lead free solderable), copper heat sink, and silicone resin molded lens.

Maximum Ratings (TCASE = 25°C)

Parameter	Symbol	Va	Unit		
	,,,,,,,,,,,,,,,,,,,,,,,,,,,,,,,,,,,,,,,	Min.	Max.		
Power Dissipation	P_D		2300	mW	
Forward Current	IF		500	mA	
Pulse Forward Current *1	I FP		700	mA	
Reverse Voltage	VF		5	V	
Thermal Resistance	RTHJA		10	K/W	
Junction Temperature	T_J		120	°C	
Operating Temperature	T_{CASE}	- 40	+ 85	°C	
Storage Temperature	T STG	- 40	+ 85	°C	
Lead Solder Temperature *2	T_{SLD}		+ 250	°C	

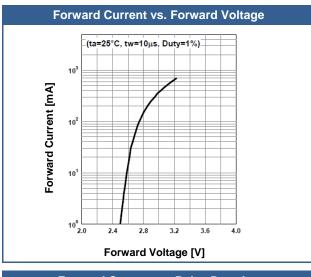
^{*1} duty=1%, pulse width = 10 μ s

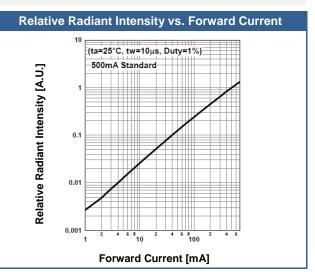
Electro-Optical Characteristics (TCASE = 25°C)

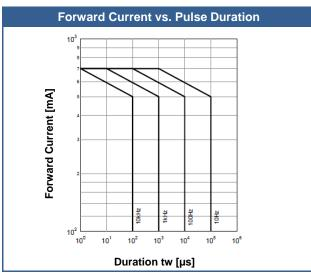
Parameter	Symbol	Conditions	Min.	Values Typ.	Max.	Unit
Peak Wavelength	λ_P	I _F =500 mA		450		
Forward Voltage	V_F	I _F =500 mA		3.1	4.5	V
Forward Voltage	V_{FP}	I _{FP} =700 mA		3.2		V
Total Radiated Power (λ=400 – 1000 nm)	Po	$I_F=500 \text{ mA}$		300		mW
Radiated Power (λ=400 – 500 nm)	Po	I _F =500 mA		140		mW
Radiated Power (λ=500 – 1000 nm)	Po	I _F =500 mA		160		mW
Viewing Angle	2θ _{1/2}	I _F =100 mA		20		deg.
Rise Time	t r	I _F =500 mA		90		ns
Fall Time	t f	I _F =500 mA		160		ns

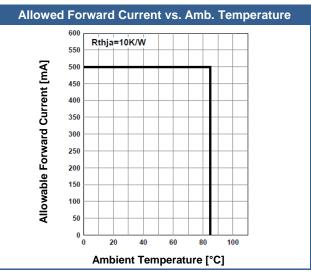
^{*2} must be completed within 5 seconds

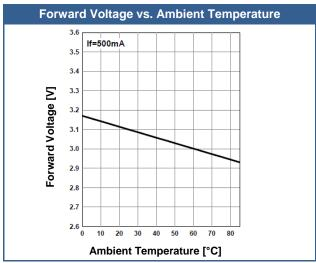
Typical Performance Curves

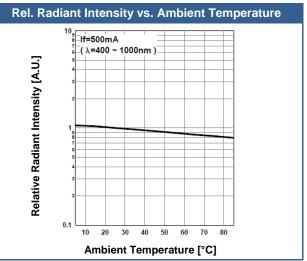




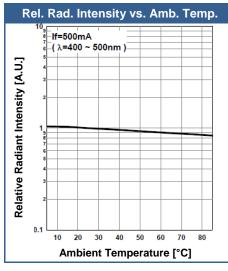


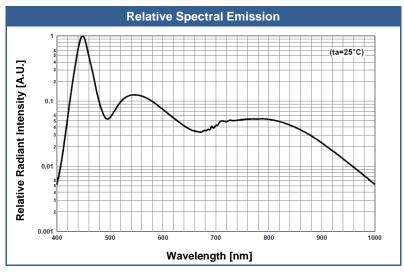


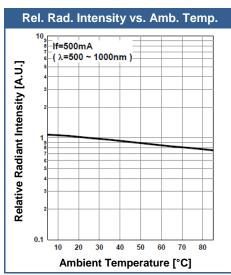


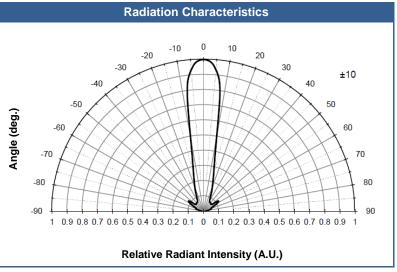


Typical Performance Curves

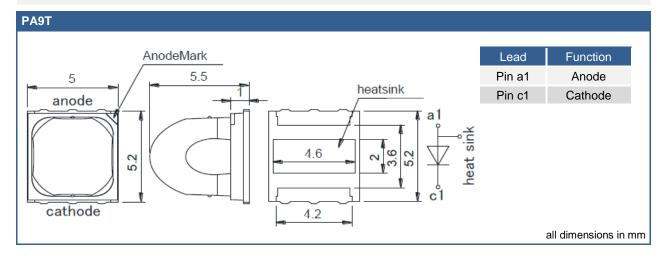








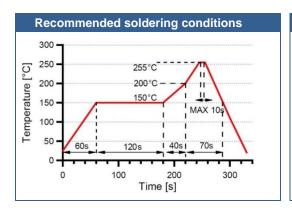
Outline Dimensions

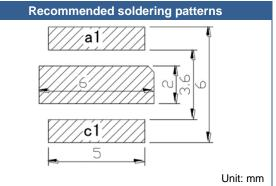


Precautions

Soldering

- · Do avoid overheating of the LED
- Do avoid electrostatic discharge (ESD)
- Do avoid mechanical stress, shock, and vibration
- · Do only use non-corrosive flux
- Do not apply current to the LED until it has cooled down to room temperature after soldering





Cleaning

Cleaning with isopropyl alcohol, propanol, or ethyl alcohol is recommended

DO NOT USE acetone, chloroseen, trichloroethylene, or MKS

DO NOT USE ultrasonic cleaners

Static Electricity

LEDs are sensitive to electrostatic discharge (ESD). Precautions against ESD must be taken when handling or operating these LEDs. Surge voltage or electrostatic discharge can result in complete failure of the device.

Radiation

During operation these LEDs do emit light, which **could be hazardous to skin and eyes**, and **may cause cancer**. Do avoid exposure to the emitted light. Protective glasses if needed. It is further advised to attach a warning label on products/systems.

Operation

Do only operate LEDs with a current source.

Running these LEDs from a voltage source will result in complete failure of the device. Current of a LED is an exponential function of the voltage across it. Usage of current regulated drive circuits is mandatory.

The above specifications are for reference purpose only and subjected to change without prior notice

[©] All Rights Reserved

Revision History

Revision	Release Date	Note
A1	2021-02	Initial release