Rev. 1.2, 12.19.2087

# SMB1N-690D-02

- Red High Power LED
- 690 nm, 520 mW
- SMD package, PA9T
- Dimension: 5.0 x 5.2 x 5.5 mm
- Viewing Angle: 18°



## Description



**SMB1N-690D-02** is a surface mount AlGaInP High Power LED with a typical peak wavelength of **690 nm** and radiation of **520 mW**. It comes in SMD package (PA9T) with silver plated soldering pads (lead free solderable), copper heat sink, and molded with silicone resin.

### Maximum Ratings (TCASE=25°C)

D		Val	11.24		
Parameter	Symbol	Min.	Max.	Unit	
Power Dissipation	PD		1800	mW	
Forward Current	IF		600	mA	
Pulse Forward Current *1	<b>I</b> FP		2000	mA	
Reverse Voltage	VF		5	V	
Thermal Resistance	RTHJA		10	K/W	
Junction Temperature	TJ		120	°C	
Operating Temperature	TCASE	- 40	+ 85	°C	
Storage Temperature	T <sub>STG</sub>	- 40	+ 100	°C	
Lead Solder Temperature *2	T <sub>SLD</sub>		+ 250	°C	

<sup>\*1</sup> duty=1%, pulse width = 10  $\mu$ s

## Electro-Optical Characteristics (TCASE=25°C)

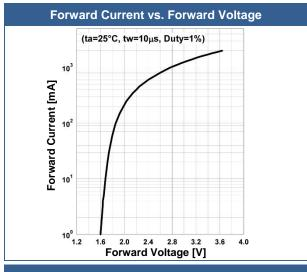
Parameter	Symbol	Conditions	Min.	Values Typ.	Max.	Unit
Peak Wavelength	$\lambda_P$	I <sub>F</sub> =600mA	680		700	nm
Half Width	$\Delta \lambda$	I <sub>F</sub> =600mA		25		nm
Forward Voltage	VF	I <sub>F</sub> =600mA		2.4	3.0	V
	$V_{FP}$	I <sub>FP</sub> =2A		3.6		
Radiated Power *1	Po	I <sub>F</sub> =600mA		520		mW
		I <sub>FP</sub> =2A		1600		
Radiant Intensity *2	I <sub>E</sub>	I <sub>F</sub> =600mA		2200		mW/sr
		I <sub>FP</sub> =2A		6900		
Viewing Angle	φ	I <sub>F</sub> =100mA		18		deg.
Rise Time	$t_R$	I <sub>F</sub> =350mA		50		ns
Fall Time	tϝ	I <sub>F</sub> =350mA		40		ns

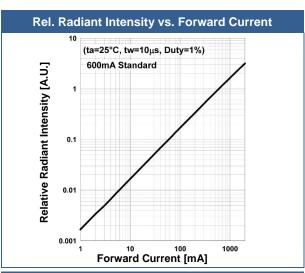
<sup>\*1</sup> measured by \$3584-08

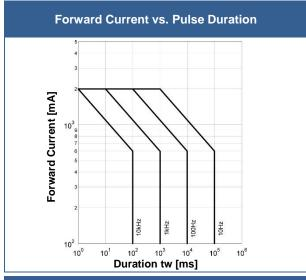
<sup>\*2</sup> must be completed within 5 seconds

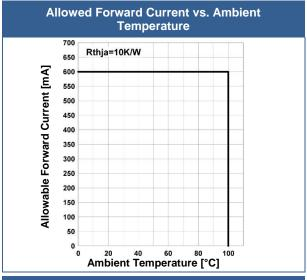
<sup>\*2</sup> measured by CIE12-2007 Condition B

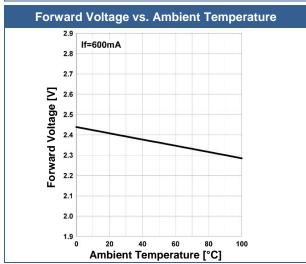
# **Typical Performance Curves**

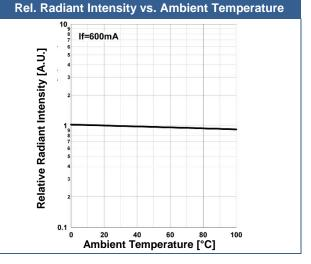










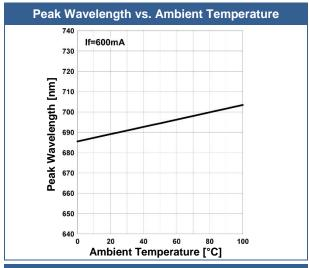


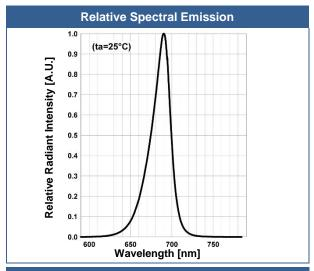


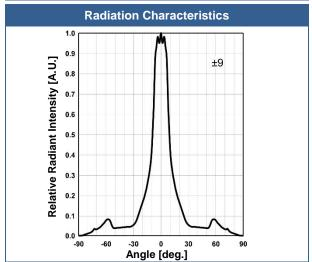
# ROITHNER LASERTECHNIK GmbH

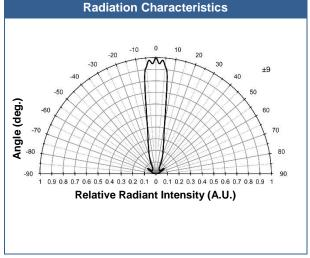
WIEDNER HAUPTSTRASSE 76 IO40 VIENNA AUSTRIA TEL. +43 I 586 52 43 -0, FAX. -44 OFFICE@ROITHNER-LASER.COM



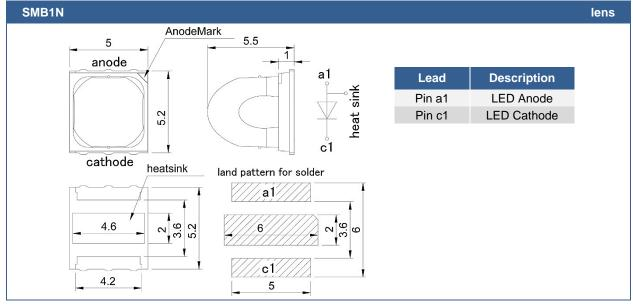








## **Outline Dimensions**



All Dimensions in mm

#### **Precautions**

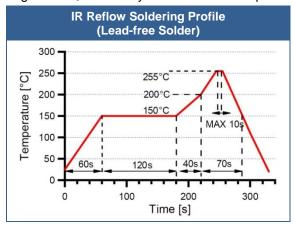
#### Soldering:

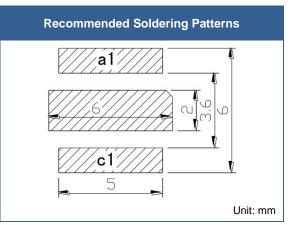
- Do avoid overheating of the LED
- Do avoid electrostatic discharge (ESD)
- Do avoid mechanical stress, shock, and vibration
- Do only use non-corrosive flux
- Do not apply current to the LED until it has cooled down to room temperature after soldering

#### Recommended soldering conditions:

This LED is designed to be reflow soldered on to a PCB. If dip soldered or hand soldered, its reliability cannot be guarantee.

Nitrogen reflow soldering is recommended. Air flow soldering conditions can cause optical degradation, caused by heat and/or atmosphere.





Above table specifies the maximum allowed duration and temperature during soldering. It is strongly advised to perform soldering at the shortest time and lowest temperature possible.

#### Cleaning:

Cleaning with isopropyl alcohol, propanol, or ethyl alcohol is recommended

DO NOT USE acetone, chloroseen, trichloroethylene, or MKS

DO NOT USE ultrasonic cleaners

#### Static Electricity:

**LEDs are sensitive to electrostatic discharge (ESD)**. Precautions against ESD must be taken when handling or operating these LEDs. Surge voltage or electrostatic discharge can result in complete failure of the device.

#### Radiation:

During operation these LEDs do emit **high intensity light**, which is hazardous to skin and eyes, and may cause cancer. Do avoid exposure to the emitted light. **Protective glasses are recommended**. It is further advised to attach a warning label on products/systems.

#### Operation:

#### Do only operate LEDs with a current source.

Running these LEDs from a voltage source will result in complete failure of the device. Current of a LED is an exponential function of the voltage across it. Usage of current regulated drive circuits is mandatory.

The above specifications are for reference purpose only and subjected to change without prior notice

<sup>©</sup> All Rights Reserved