Rev. 1.3, 19.12.2018

# **SMB1N-405V**

- UV High Power LED
- 405 nm, 710 mW
- SMD package, PA9T
- Dimension: 5.0 x 5.2 x 1.0 mm
- Viewing Angle: 126°





## Description

**SMB1N-405V** is a surface mount AllnGaN High Power LED with a typical peak wavelength of **405 nm** and radiation of **710** m**W**. It comes in SMD package (PA9T) with silver plated soldering pads (lead free solderable), copper heat sink, and molded with silicone resin.

## Maximum Ratings (TCASE=25°C)

D	O. mahad	Val	11.24		
Parameter	Symbol	Min.	Max.	Unit	
Power Dissipation	PD		2100	mW	
Forward Current	lF		500	mA	
Pulse Forward Current *1	<b>I</b> FP		700	mA	
Reverse Voltage	VF	not designed for	reverse operation	V	
Thermal Resistance	RTHJA		10	K/W	
Junction Temperature	TJ		120	°C	
Operating Temperature	$T_{CASE}$	- 40	+ 100	°C	
Storage Temperature	<b>T</b> STG	- 40	+ 100	°C	
Lead Solder Temperature *2	T <sub>SLD</sub>		+ 250	°C	

<sup>\*1</sup> duty=1%, pulse width = 10 µs

# Electro-Optical Characteristics (TCASE=25°C)

Parameter	Symbol	Conditions	Min.	Values Typ.	Max.	Unit
Peak Wavelength	$\lambda_P$	I <sub>F</sub> =500mA	400		410	nm
Half Width	$\Delta \lambda$	I <sub>F</sub> =500mA		14		nm
Forward Voltage	$V_F$	I <sub>F</sub> =500mA		3.5	4.2	V
	$V_{FP}$	I <sub>FP</sub> =700mA		3.7		
Radiated Power *1	Po	I <sub>F</sub> =500mA		710		mW
		I <sub>FP</sub> =700mA		960		
Radiant Intensity *2	IE	I <sub>F</sub> =500mA		230		mW/sr
		I <sub>FP</sub> =700mA		310		
Viewing Angle	φ	I <sub>F</sub> =100mA		126		deg.
Rise Time	$t_R$	I <sub>F</sub> =500mA		55		ns
Fall Time	tϝ	I <sub>F</sub> =500mA		75		ns

<sup>\*1</sup> measured by S3584-08

<sup>\*2</sup> must be completed within 5 seconds

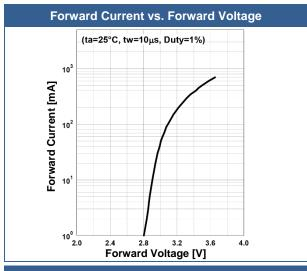
<sup>\*2</sup> measured by CIE127-2007 Condition B

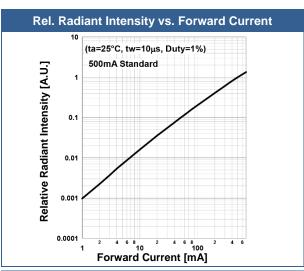
# ROITHNER LASERTECHNIK GmbH

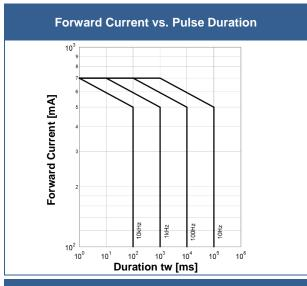
WIEDNER HAUPTSTRASSE 76 IO40 VIENNA AUSTRIA TEL. +43 I 586 52 43 -0, FAX. -44 OFFICE@ROITHNER-LASER.COM

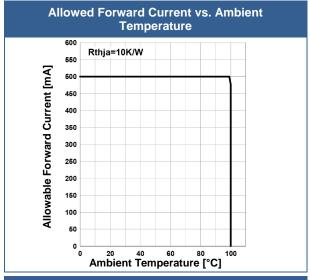


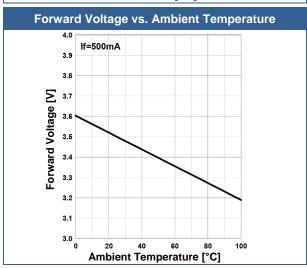
# **Typical Performance Curves**

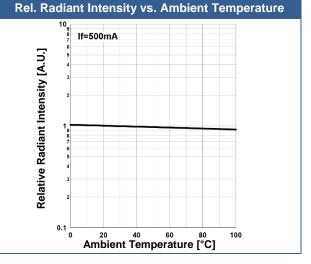










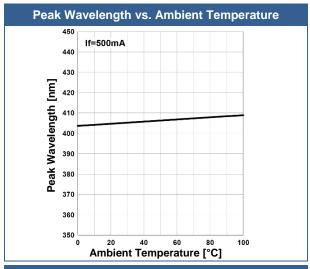


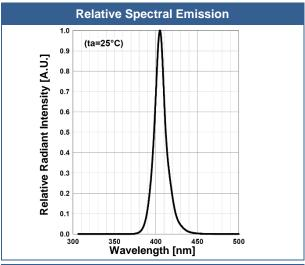


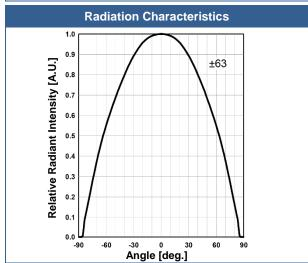
# ROITHNER LASERTECHNIK GmbH

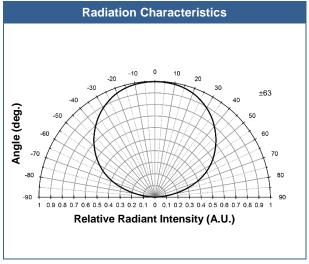
WIEDNER HAUPTSTRASSE 76 IO40 VIENNA AUSTRI TEL. +43 I 586 52 43 -0, FAX. -44 OFFICE@ROITHNER-LASER.COM



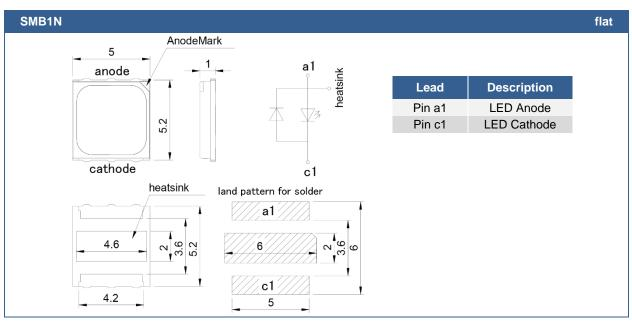








## **Outline Dimensions**



All Dimensions in mm

## **Precautions**

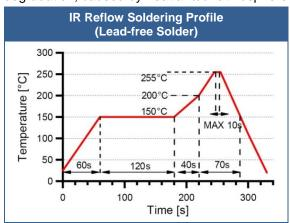
### Soldering:

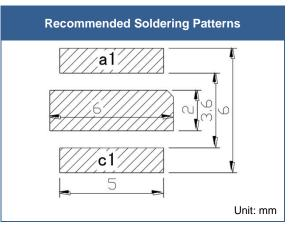
- Do avoid overheating of the LED
- Do avoid electrostatic discharge (ESD)
- Do avoid mechanical stress, shock, and vibration
- Do only use non-corrosive flux
- Do not apply current to the LED until it has cooled down to room temperature after soldering

### Recommended soldering conditions:

This LED is designed to be reflow soldered on to a PCB. If dip soldered or hand soldered, its reliability cannot be guarantee.

Nitrogen reflow soldering is recommended. Air flow soldering conditions can cause optical degradation, caused by heat and/or atmosphere.





Above table specifies the maximum allowed duration and temperature during soldering. It is strongly advised to perform soldering at the shortest time and lowest temperature possible.

### Cleaning:

Cleaning with isopropyl alcohol, propanol, or ethyl alcohol is recommended

DO NOT USE acetone, chloroseen, trichloroethylene, or MKS

DO NOT USE ultrasonic cleaners

### Static Electricity:

**LEDs are sensitive to electrostatic discharge (ESD)**. Precautions against ESD must be taken when handling or operating these LEDs. Surge voltage or electrostatic discharge can result in complete failure of the device.

#### Radiation:

During operation these LEDs do emit **high intensity light**, which is hazardous to skin and eyes, and may cause cancer. Do avoid exposure to the emitted light. **Protective glasses are recommended**. It is further advised to attach a warning label on products/systems.

### Operation:

### Do only operate LEDs with a current source.

Running these LEDs from a voltage source will result in complete failure of the device. Current of a LED is an exponential function of the voltage across it. Usage of current regulated drive circuits is mandatory.

The above specifications are for reference purpose only and subjected to change without prior notice

<sup>©</sup> All Rights Reserved