

LED750-03AU

- Infrared LED
- 750 nm, 25 mW
- Chip: AlGaAs, 400 x 400 μm
- 5 mm Clear Molding, Epoxy Resin
- Viewing Angle: 20°

Description



Rev 2.0, 09.07.2018



LED750-03AU contains one AlGaAs LED chip die mounted on a lead frame hermetically sealed with a clear epoxy lens.

On forward bias, it emits a power radiation of typical 25 mW at a peak wavelength at 750 nm.

Maximum Ratings (T_{CASE}=25°C)

Demonstration	Our mark and	Va	1111		
Parameter	Symbol	Min.	Max.	Unit	
Power Dissipation	PD		200	mW	
Forward Current	IF		100	mA	
Pulse Forward Current *1	IFP		500	mA	
Reverse Voltage	VF		5	V	
Thermal Resistance	Rтнја		240	K/W	
Junction Temperature	TJ		120	°C	
Operating Temperature	TCASE	- 40	+ 100	°C	
Storage Temperature	Tstg	- 40	+ 100	°C	
Lead Solder Temperature *2	T _{SLD}		+ 265	°C	

*1 duty=1%, pulse width = 10 μ s

*2 must be completed within 3 seconds

Electro-Optical Characteristics (T_{CASE}=25°C)

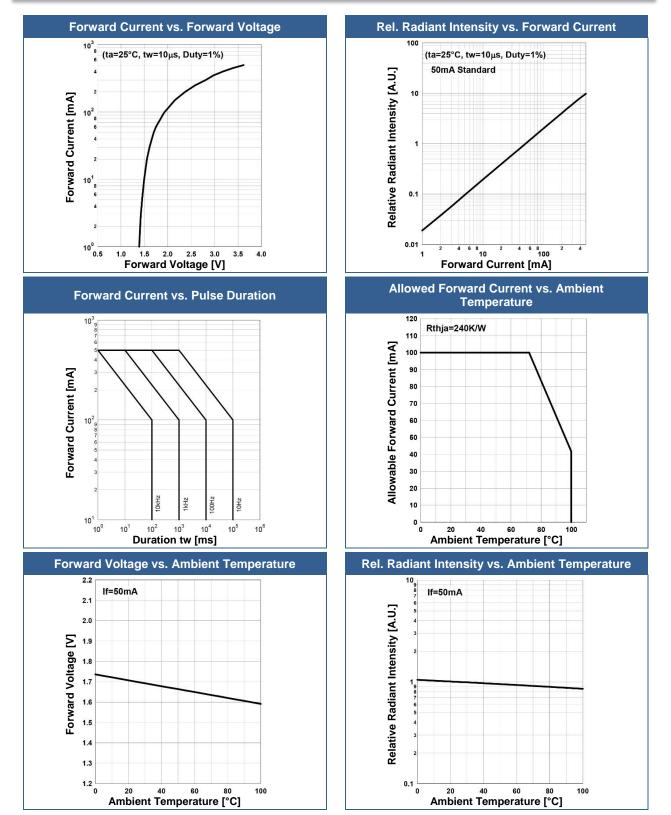
Parameter	Symbol	Conditions	Min.	Values Typ.	Max.	Unit
Peak Wavelength	λ_P	I⊧=50mA	740		760	nm
Half Width	$\Delta \lambda$	I⊧=50mA		25		nm
Forward Voltage	VF	I⊧=50mA		1.7	2.0	V
	VFP	IFP=500mA		3.6		
Radiated Power *1	Po	I⊧=50mA		25		mW
	FO	IFP=500mA		240		
Radiant Intensity *2	IE	I⊧=50mA		190		mW/sr
	1E	IFP=500mA		1800		
Viewing Angle	φ	I⊧=50mA		20		deg.
Rise Time	t _R	I⊧=50mA		10		ns
Fall Time	t⊨	I⊧=50mA		20		ns

*1 measured by S3584,08

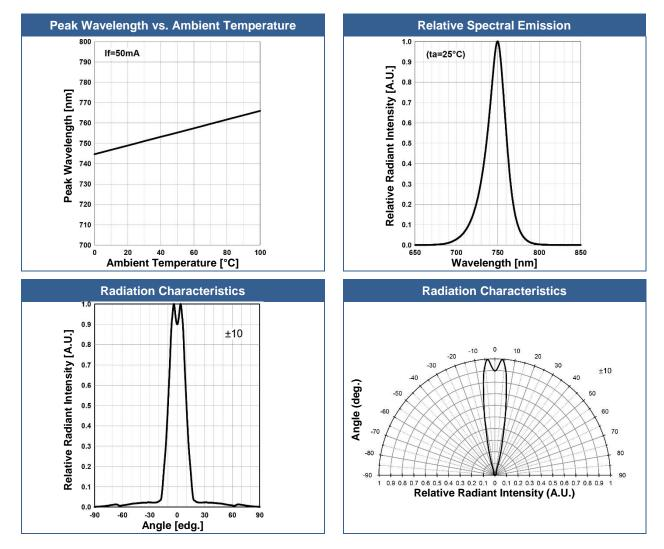
*2 measured by CIE127-2007 Condition B



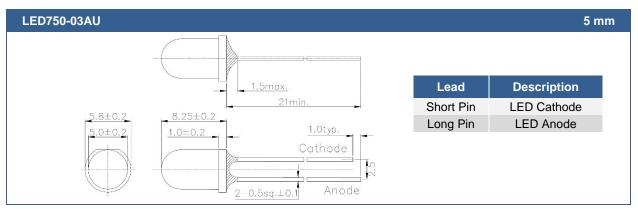
Typical Performance Curves







Outline Dimensions



All Dimensions in mm

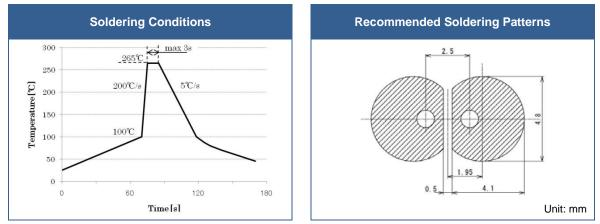


Precautions

Soldering:

- Do avoid overheating of the LED
- Do avoid electrostatic discharge (ESD)
- Do avoid mechanical stress, shock, and vibration
- Do only use non-corrosive flux
- Do not apply current to the LED until it has cooled down to room temperature after soldering
- Do not solder the LED closer than 3 mm from the base of the lead.

Recommended soldering conditions:



Above table specifies the maximum allowed duration and temperature during soldering. It is strongly advised to perform soldering at the shortest time and lowest temperature possible.

Cleaning:

Cleaning with isopropyl alcohol, propanol, or ethyl alcohol is recommended

DO NOT USE acetone, chloroseen, trichloroethylene, or MKS DO NOT USE ultrasonic cleaners

Static Electricity:

LEDs are sensitive to electrostatic discharge (ESD). Precautions against ESD must be taken when handling or operating these LEDs. Surge voltage or electrostatic discharge can result in complete failure of the device.

Radiation:

During operation these LEDs do emit light, which could be hazardous to skin and eyes, and may cause cancer. Do avoid exposure to the emitted light. Protective glasses if needed. It is further advised to attach a warning label on products/systems.

Operation:

Do only operate LEDs with a current source.

Running these LEDs from a voltage source will result in complete failure of the device. Current of a LED is an exponential function of the voltage across it. Usage of current regulated drive circuits is mandatory.

© All Rights Reserved

The above specifications are for reference purpose only and subjected to change without prior notice